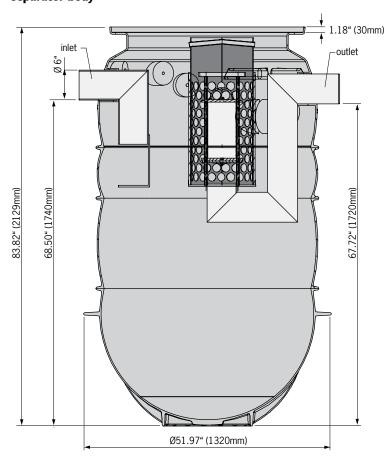
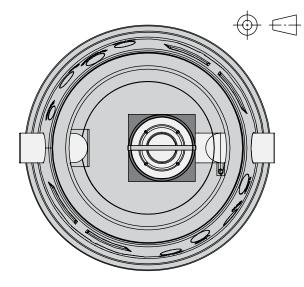
Informati

Separator body

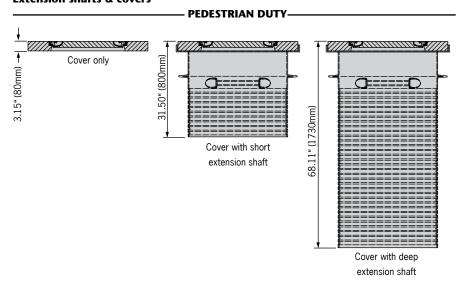


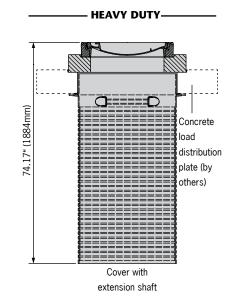


Model number	Maximum flow*	Volume solids trap	Volume oil storage	Total capacity	Weight lbs	Part No.
	L/s (gpm)	L (gal)	L (gal)	L (gal)		
NS10/1080	10 (160)	1080 (286)	260 (69)	1615 (427)	231.0	3910.80.00

^{*} Maximum flow indicated is for optimum performance - under 5mg/L hydrocarbons in effluent; higher flows can run through separator

Extension shafts & covers



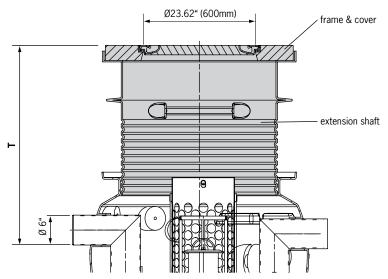




April 2018 www.acousa.com

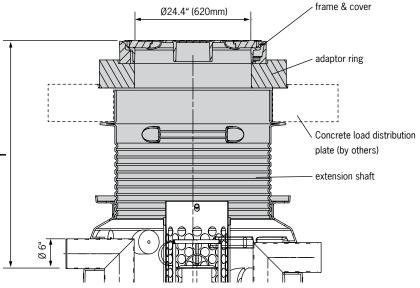
NS10/1080 OLEOPATOR P - MDPE vertical body oil-water separator

Pedestrian Duty Top



	Т	Weight	Part
	mm (inches)	lbs	No.
Cover only	440 (17.3)	298.0	3301.14.00
Cover & short extension shaft	750-1050 (29.5-41.3)	376.2	3301.14.01
Cover & deep extension shaft	750-1870 (29.5-73.6)	424.8	3301.14.02

Heavy Duty Top



	T	Weight	Part
	mm (inches)	lbs	No.
Cover & extension shaft	885-1860 (34.8-73.2)	627.0	3301.17.00

NOTE: 1500mm (59in) diameter x 200mm thick concrete load distribution plate by others

Specifications

General

The oil water separator shall be **ACO Oleopator P NS10/1080** complete with ductile iron cover as manufactured by ACO, Inc.

Materials

The separator body shall be manufactured from medium density polyethylene (MDPE) and have minimum properties as follows: Tensile impact strength: 152 ft-lb/in2 Tensile strength, ultimate: 3,480 psi Water absorption 0.01% Frost proof, salt proof and fuels and oils resistant

The oil separator shall be equipped with a coalescing unit and automatic shut-off valve for situations when maximum oil capacity is reached. Minimum oil storage capacity shall be 260 Liters (69 gal); minimum suspended solids storage capacity shall be 1080 Liters (286 gal). Separator shall be resistant to uplift forces from underground water up to finished grade water table level. The oil separator should not require a concrete surround.

Performance

The effluent water should contain maximum 5mg/L (5ppm) for maximum designed flow. Independent performance testing should be available on request.

Cover

Cover shall be manufactured from ductile iron to ASTM A 536-84 – Grade 65-45-12 and have a minimum inside opening diameter of 600mm (24in). The cover should be marked 'Separator' on the top. The cover shall be capable of withstanding pedestrian / heavy vehicle traffic*.

Distance from finished grade to inlet pipe invert (T) shall be . . . mm (. . . in). (see tables for values).

Accessories

The separator shall be equipped with high liquid level alarm / maximum oil capacity alarm / maximum suspended solids capacity alarm** systems.

Installation

Separator shall be installed in strict accordance with the manufacturer's installation instructions and recommendations.

* Choose one /* * Choose none, one or more

ACO, Inc. Northeast Sales Office 9470 Pinecone Drive Mentor, OH 44060

9470 Pinecone Drive Mentor, OH 44060 Tel: (440) 639-7230 Toll free: (800) 543-4764 Fax: (440) 639-7235

West Sales Office

825 W. Beechcraft St. Casa Grande, AZ 85122 Tel: (520) 421-9988 Toll Free: (888) 490-9552 Fax: (520) 421-9899

Southeast Sales Office

4211 Pleasant Road Fort Mill, SC 29708 Toll free: (800) 543-4764 Fax: (803) 802-1063

Follow us on

Electronic Contact: info@acousa.com

info@acousa.com www.acousa.com



© April 2018, ACO, Inc. This information is believed to be accurate but it is not guaranteed to be so. We cannot assume liability for results that buyer obtains with our product since conditions of use are beyond the control of the company. It is the customer's responsibility to evaluate suitability and safety of product for his own use. ACO, Inc. reserves the right to change the product and specifications without notice.

Re-order # EL013